THE QUIETEST-RIDING, BEST-HANDLING MOTOR COACH.

PERIOD.





without compromise



ENTEGRA

COACH®

04 | ASPIRE®

08 ANTHEM®

12 CORNERSTONE®

16 CAB-FORWARD

18 BONTRAGER PROMISE

0000

19 PRODUCT DETAILS

20 WARRANTIES

YOU WON'T HAVE TO TUNE OUT THE ROAD. WE ALREADY DID.

ENTEGRA COACH

LISTEN. DO YOU HEAR THE ROAR OF AN ENGINE, THE CHURNING OF TIRES?

What about the sudden stir of wind as you open up the throttle? You don't? Well, good. When you drive an Entegra Coach you should expect the quietest-riding, best-handling motor coach. Period.





ABOUT THE DESTINATION ...

• AQUA-HOT® HEATING SYSTEM • 5-POINT SURROUND SOUND IN BEDROOM & LIVING ROOM • RESIDENTIAL REFRIGERATOR





Thanks to a bedroom with a King Select Comfort air mattress, plush designer carpeting, a walk-in wardrobe, residential-sized drawers and home theatre system with all-in-one remote, dreams can come true.





EXTERIOR COMFORTS
A host of exterior amenities,
like touchpad Sur-Seal entry
lock and exterior entertainment
system, make Aspire as
comfortable on the outside
as it is in. Meanwhile, its
flush-mounted slideouts are a
small reflection of the coach's
well-assembled, seamless design.





WELL-APPOINTED

Great design starts with
great priorities. At Entegra

Coach, your ride tops our list.

That's why Aspire features
touch-screen entertainment,
complete with independent
speakers, rear-view monitor
and one-way audio. Hand-laid
12" x 12" porcelain tile steps
give you a grand entrance.









OF LUXURIES STARTS HERE ...





DESIGN AND FUNCTION
Anthem offers up a host of comforts. From the convenient
Multiplex lighting system,
that puts all your controls in one place, to the Aqua-Hot
450 hydronic heating system
with on-demand hot water, to
Anthem's electric fireplace and central vacuum system,
indulgence has new meaning.



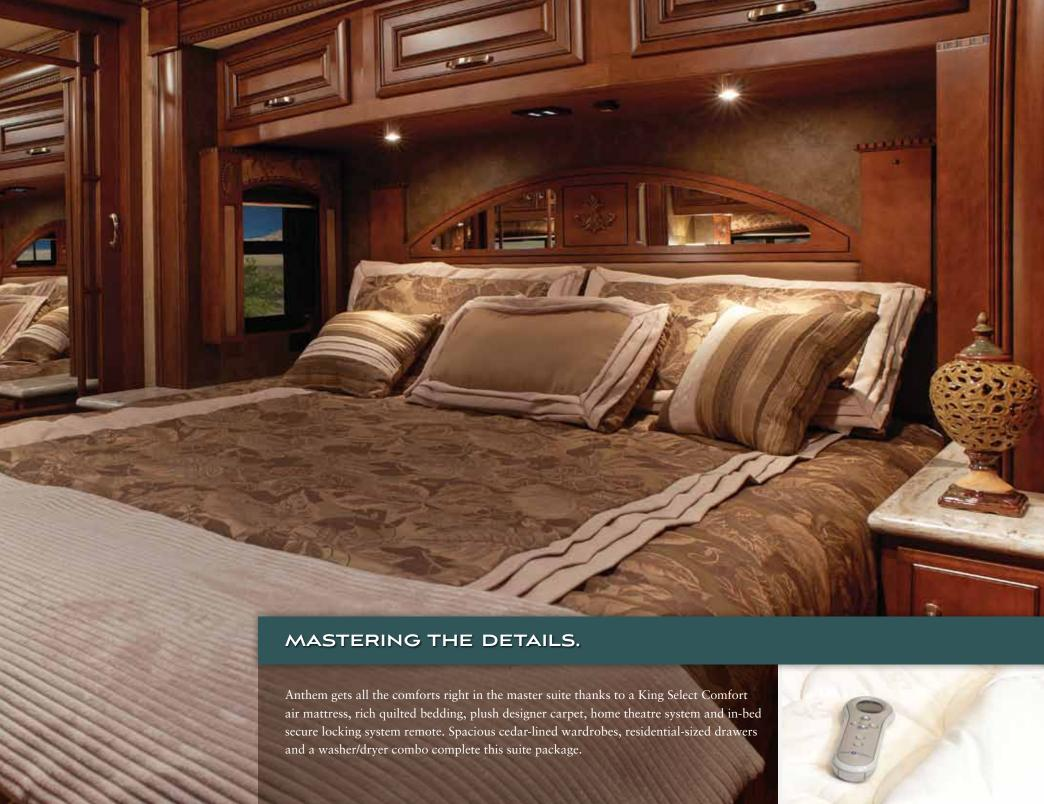


Ingeniously comfortable,
Anthem's well-appointed
cab features VIP SmartWheel
steering with integrated
controls and distressed
Ultraleather chairs with
six-way power. Meanwhile,
a Sirius satellite radio delivers
180-plus channels, all
commercial free.





REFRESHING DETAILS
Indulge yourself in Anthem's
bathroom, complete with
weathered iron nickel fixtures,
solid-surface countertops and
a radius walk-in shower with
porcelain tile surround.





QUARTZ COUNTERTOPS



FOR ALL MOTOR COACHES ...





THE FINEST DINING
The height of culinary
design, Cornerstone does
more than just boast
high-end appliances. It
masters intuitive details
with its sliding wire racks,
built-in silverware drawer,
undersink receptacle and
deep sliding cabinetry.





SUITE SLUMBER
Retreat to your master suite,
complete with a King Select
Comfort air mattress,
cedar-lined walk-in closet,
home theatre system with
all-in-one remote and the
bedroom's very own
Multiplex lighting system
for added convenience.





Graceful details, like
Cornerstone's sprawling
solid-quartz countertops,
heated porcelain flooring and
radius walk-in shower with
hand-laid porcelain tile let you
refresh in unsurpassed style.



We had the foresight to create the best-handling ride. We had the ingenuity to make it the quietest-riding.


FORESIGHT FOR THE ROAD.

- At Entegra Coach, we're proud to build on a fully integrated SPARTAN CHASSIS, the industry's most premier and proven foundation.
- It's what we do with that chassis that sets us apart.
 We build on Entegra's exclusive X-BRIDGE FRAME to give our foundation even more rigidity, meaning your suspension—and not the chassis—weathers every pothole.
- The ride gets even better—and safer. By positioning the cab over the tires and designing a shallower dashboard, Entegra Coach is easier to maneuver thanks to ENHANCED VISIBILITY.
- And with our ULTRA-VISION one-piece, wrap-around windshield you have front-row seats to America, while the reinforced cap and windshield frame are engineered to deliver strength where you need it most.

INGENIOUSLY QUIET DETAILS.

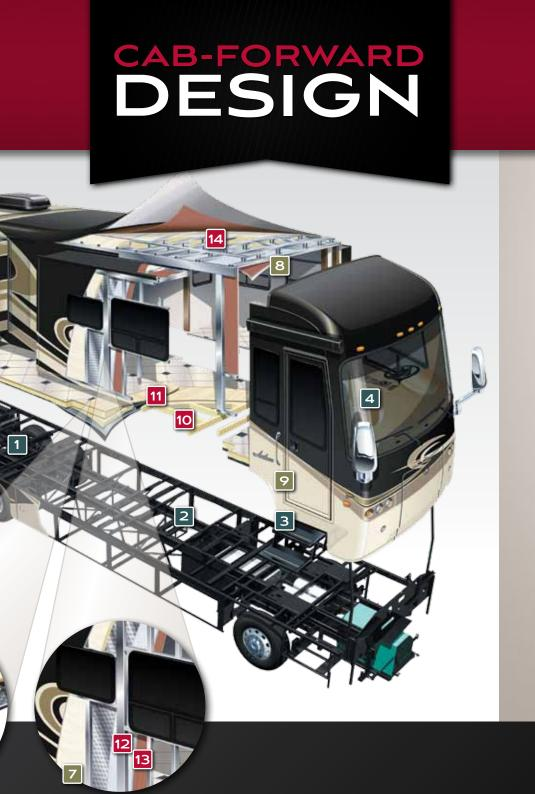
- Boasting one of the industry's thickest floors, Entegra Coach utilizes wood, a material that doesn't transmit energy, to help minimize road noise and reduce vibrations.
- Then, we lay porcelain TILE AROUND CABINETRY
 —a time-intensive step—so that our cabinets are screwed
 directly to the wood floor. Other manufacturers place cabinets
 on top of tile, which can lead to squeaks or even cracking.
- Our walls, along with our front and rear caps, feature tucked-and-glued BATTING INSULATION, the same kind of insulation found in sound-absorbing theatre rooms.
- 8 VINYL PADDED CEILINGS also help absorb sound.
- Our SUR-SEAL ENTRY DOOR LOCK features a complete-seal mechanism to prevent whistling.











(And when it came to durability, we had the audacity not to compromise.)

UNCOMPROMISING DURABILITY.

- Entegra Coach's floor features 2X4 WOOD CONSTRUCTION placed on A STEEL SUB-STRUCTURE WITH FIBERGLASS

 BATTING INSULATION, to absorb sound and vibrations, giving you the quietest, smoothest ride on the industry's strongest foundation.
- The floor is topped off with 3/4" PLYWOOD, screwed and glued down using 23 2" SCREWS at each seam. An estimated 275 screws are used on a 42' coach, an uncompromising technique that is more durable than standard tongue-and-groove construction.
- Boasting our ALUMA-TRUTM SUPERSTRUCTURE, the framework of our walls is spaced 16" or less apart, giving Entegra more weight-bearing aluminum in its walls than any other coach. We combine Flexfoil, 1/2" foam and fiberglass to give our walls an R-16 insulation value.
- On the interior walls, hang your pictures with nails thanks to wall board backed by 1/2" PLYWOOD construction, unique to motor coaches.
- Entegra's ROOF combines crowned aluminum truss rafters on 16" centers with Flexfoil, fiberglass insulation and 3/8" plywood decking to complete our unwavering design.



A simple promise to do what's right.

A REPUTATION FOR INTEGRITY ISN'T BUILT OVERNIGHT.

It happens only after years of doing what you say you will do.

Over the last 40 years, the Bontrager family has worked hard to establish a reputation of integrity in the RV business. Today, with Entegra Coach, our signature line of motor coaches, we're following in the footsteps of our father, Lloyd, who taught us the importance of the Golden Rule.

With his principles in mind, we've built the company from the ground up, with a commitment to unfailing customer service and unmatched quality. That's the Bontrager Family Promise. And that's what you'll get from Entegra Coach.





Without compromise.

GROSS VEHICLE WEIGHT RATING (GVWR): The maximum permissible weight of the motor coach, including the Unloaded Vehicle Weight (UVW) plus passengers, personal items, all cargo, fluids, options and dealer-installed accessories. The GVWR is equal to or greater than the sum of the UVW and the Cargo Carrying Capacity.

GROSS AXLE WEIGHT RATING (GAWR): The maximum allowable weight each axle assembly is designed to carry, as measured at the tires, therefore including the weight of the axle assembly itself.

GROSS COMBINED WEIGHT RATING (GCWR): The maximum allowable combined weight of the motor coach used as a tow vehicle and the attached towed vehicle.

It is important for your safety and enjoyment that you are aware of the weights and tow ratings of the RV you select. Consult a competent advisor for questions or advice. Whether you are new to RVing or a veteran, get a feel for the performance of your RV before heading out on the roadways. When you tow a vehicle with your RV, you must drive differently than when you drive a single vehicle. Practice hooking up, driving, backing up and braking in a safe environment or seek out professional instruction. Entegra Coach affixes a weight label to each RV which lists weight information for that vehicle. Refer to that label to verify the vehicle will meet your requirements. See specifications chart in the brochure or online.

BUILT ON THE POWER OF PROMISES KEPT.

Extraordinary motor coaches with exceptional guarantees.

2-YEAR WARRANTY

(5-YEAR STRUCTURAL)

Our family is proud to stand behind every Entegra Coach we build. That's why we back our motor coaches with a manufacturer's limited warranty against defects in materials and workmanship, warranted to the original purchaser for two years (five years structural) from the original date of purchase or 24,000 miles of use, whichever comes first. For a copy of the limited warranty with full terms and conditions, ask your local Entegra Coach dealer.

3-YEAR PLATINUM-LEVEL ROADSIDE ASSISTANCE

We promise peace of mind in countless ways with the Entegra Coach Customer First Roadside Assistance program, yours at no cost during your first three years of ownership. Offered through National Motor Club, the country's largest RV emergency road service, this program gives you immediate access to dependable roadside assistance and support services with a simple phone call.

- 24/7 technical support and assistance technicians
- Service appointment assistance
- Mobile mechanic
- Emergency road towing and winching
- Delivery of emergency fluids
- Flat tire service
- Jump start/battery boost
- Lockout service
- Complete concierge service (including many types of errands and personal services)

VISIT ENTEGRACOACH.COM TO LEARN MORE ABOUT OUR LONG-TERM COMMITMENT TO YOU.



WWW.ENTEGRACOACH.COM

See dealer for further information and prices. All information in this brochure is the latest available at the time of publication approval. Entegra Coach reserves the right to make changes and to discontinue models without notice or obligation. Photos in this brochure may show optional equipment and props for photography purposes. RVs built for sale in Canada may differ to conform to Canadian codes. ©2012 Entegra Coach, Inc. 13-ENT-PL 0611-40K Printed in U.S.A.



Entegra Coach, Inc., P.O. Box 460, Middlebury, IN 46540 | www.entegracoach.com